



Make a bold move.

The new Tucson exudes class and power in equal measure. Its stylish design, sleek lines and bold stance stand out no matter what environment it is in.





Penta projector LED headlamps with LED DRLs



LED rear combination lamps



Cascade design bold front grille



Puddle lamps




R18 diamond-cut alloy wheels



Chrome outside door handles with front pocket lighting

Premium comfort.

We made sure all your journeys are a breeze irrespective of the terrain because of the luxury and comfort offered by the new Tucson, the premium SUV.



Electric panoramic sunroof



10-way power adjustable driver &8-way power adjustable passenger seat



Dual zone FATC with auto defogger

Premium black interiors

Driven by technology.

Its highly responsive, state-of-the-art technology gets you going effortlessly in any driving condition and is a delight to experience.





Hands free smart power tail gate with height adjustment







Drive mode select



Wireless phone charger




20.32cm HD audio video navigation system



Infinity premium sound system (8 speakers)

Premium comfort.

We made sure all your journeys are a breeze irrespective of the terrain because of the luxury and comfort offered by the new Tucson, the premium SUV.



Electric panoramic sunroof



10-way power adjustable driver &8-way power adjustable passenger seat




Dual zone FATC with auto defogger

Premium black interiors

The power to perform.

Beating under a stylish exterior is a powerful heart, in a choice of BS6 compliant petrol and diesel engines. They help you move with an air of confidence and get the most out of every drive.



Nu 2.0 I petrol Dual VTVT technology

152 Maximum power/torque ps/19.6kgm



HTRAC

4WD with advanced traction cornering control

Best in segment

R 2.0 I diesel e-VGT technology

185 Maximum power/torque ps/40.8kgm

BS6





8 speed AT (diesel only)

Key features

Variant		2WD AT GL (O)	2WD AT GLS	4WD AT GLS
Engine and trim plan				
Nu 2.0 I petrol		•	•	-
R 2.0 I diesel		•	•	•
Exterior and interior				
	Projector	S	-	-
Headlamps	Penta projector LED	-	S	S
LED positioning lamps		S	S	S
LED daytime running lamps		S	S	S
LED static bending lamps		-	S	S
LED rear combination lamps		S	S	S
Chrome finish beltline		S	S	S
Chrome front grille		S	S	S
Front and rear silver skid plates (DSL only)		S	S	S
Roof rails		S	S	S
Rear spoiler with LED high mount stop lamp		S	S	S
Front and rear fog lamps		S	S	S
Twin chrome exhaust (DSL only)		S	S	S
Body colored bumpers		S	S	S
	irrors with turn indicators	S	S	S
Chrome outside door ha		S	S	S
Shark fin antenna		S	S	S
Door scuff plates		S	S	S
Premium black interiors		S	S	S
Leather* upholstery		S	S	S
	Steering wheel	S	S	S
	Transmission knob	S	S	S
Leather* pack	Console armrest	S	S	S
	Door armrest	S	S	S
I eather* touch on dashi		S	S	S
Silver inside door handle		S	S	S
Trip computer		S	S	S
Supervision cluster		-	S	S
Dual horn		S	S	S
R18 diamond-cut alloy wheels		S	S	S
Comfort & convenience		, i		, i
Electric panoramic sunroof		S	S	S
Hands free smart power tail gate with height adjustment		-	S	S
Electric parking brake	tan gate minnergh aajastment	-	S	S
Licetiie parting brane	Dual zone FATC with auto defogger	S	S	S
Air conditioning	Rear AC vent	S	S	S
10-way nower adjustabl	e driver seat with lumbar support	S	S	S
8-way power adjustable driver seat with fumbal support		S	S	S
Auto dimming IRVM		S	S	S
Smart key and push button start		S	S	S
position	Electrically foldable	S	S	S
Outside mirrors	Electrically adjustable	S	S	S
	Heated function	S	S	S
Welcome function		S	S	S
Front pocket lighting		S	S S	5
Luggage screen		S	S	S
Automatic headlamps		S	S	S
Escort headlamps		S	S S	S
Puddle lamps		S	S	S
Cruise control		S	S	S
		S	S	S
60:40 split folding room			J	3
60:40 split folding rear s		c	c	c
60:40 split folding rear s 2nd row seat with reclin Tilt and telescopic steer	ing function	S S	S S	S S

Body colors







Phantom black

Advanced traction cornering control (ATCC)

Variant

Glove box cooling

Sunglass holder
Rear wiper and washer
Motor driven power steering

Rear USB charger

Luggage lamp

Apple carplay Android auto

Speakers

Bluetooth

Safety

Airbags

ABS with EBD

Brake assist

Parking assist

Ride & handling

Drive mode select

* Leatherette

Rain sensing wipers
IGN key interlock system
Electronic shift lock system
Rear seat belt - 3 point ELR X 3
Child seat anchor - ISOFIX

Front door inside reflector

Front seat belt pretensioner Engine immobilizer

Height adjustable front seat belts

Speed sensing auto door lock

Electronic stability control (ESC)
Vehicle stability management (VSM)

Hill-start assist control (HAC)

Downhill brake control (DBC)

Voice recognition

USB connectivity

Luggage net and hook

Wireless phone charger

Infotainment and connectivity
20.32cm HD audio video navigation system

Rear center armrest with cup holders

Extendable sunvisor with vanity mirror illumination

Front and rear power windows

Front and rear map lamp

Driver side auto up/down & safety

Height adjustable front and rear seat headrests

Steering mounted audio, bluetooth and cruise controls

Front & rear door speakers Front central speaker

Front tweeters

Driver & passenger

Front parking sensors

Rear parking sensors

Reverse parking camera with Steering adaptive guidelines

Front side

Curtain

Tyre pressure monitoring system with display on cluster

Sub - woofer Amplifier

Hyundai Blue Link connected car technology

Infinity premium sound system (8 speakers)

Hyundai iblue (audio remote application)



2WD

AT GL (O)

S

S

S

S

S

S

S

ς

S

S

S

S

S

S

S

S

S

S

S

S

S

S

S

S

S

S

S

ς

S

S

S

S

S

S

S

S

S

S

S

S

S

S

S

ς

ς

S

S

S

S

S

S

S

S

S

S

S

S

S

S

S

S

S

Technical specifications

	licutions			
Items	Nu 2.0 I petrol R 2.0 I diesel			
Dimensions				
Overall length	4 480			
Overall width	1850			
Overall height	1660*			
Wheelbase	2 670			
Fuel tank capacity	62			
Engine				
Configuration	4 cylinder	4 cylinder		
Туре	DOHC with dual VTVT	DOHC with e-VGT		
Displacement (cc)	1 999	1 995		
Fuel system	Multi point injection	Common rail direct injection		
Max. power (ps/rpm)	152/6 200	185/4 000		
Max. torque (kgm/rpm)	19.6/4 000	40.8/1750~2750		
Transmission type	6-speed AT	8-speed AT		
Suspension				
Front	McPherson strut with coil spring			
Rear	Multi-link with coil spring			
Shock absorber	Gas type			
Brakes				
Front	Disc			
Rear	Disc			
Tyre				
Tyre spec(main)	225/55 R18			
Tyre spec (spare)	225/55 R18 (petrol) T135/90 D17 (diesel)			

*With roof rails

Dimensions

unit : mm







Starry night



Dealer's Name & Address

Special customer care



Complete Peace of Mind

Up to 5 Years Wonder Warranty

3 Years / 30 000 km Complimentary Maintenance

3 Years Roadside Assistance

3 Years Blue Link / Map Subscription

1 Shubhaarambh (Home Visit)



Hyundai Cl!cktoBuy Hyundai Mobility Membership

• Some of the equipments illustrated or described in this leaflet may not be supplied as standard equipment and may be available at extra cost. • Hyundai Motor India reserves the right to change specifications, schemes and equipment without prior notice • Hyundai Motor India recommends you to avoid using backcovers for mobiles while charging your phone on the wireless charger• Body colours are trim specific • The colour plates shown may vary slightly from the actual colours due to the limitations of the printing process. • Please consult your dealer for full information and availability on colours and trim • Apple CarPlay is a trademark of Apple Inc. Android Auto is a trademark of Google Inc. *T&C apply. *As per customer choice.

For more details, please consult your Hyundai Dealers.

Hyundai Motor India Ltd.

2nd Floor, Corporate One - Baani Building, Plot No. 5, Commercial Centre, Jasola, New Delhi-110025 Visit us at www.hyundai.co.in or call us at 1800-11-4645 (Toll Free) 098-7356-4645.