

Accent




Accent

Excellence is expected.

The all-new Accent

Good looks are just the start of the story.

With its smart, modern lines, the all-new Accent says a lot about you and your individual sense of style. You are very practical and so is Accent because it gives you generous amounts of interior space. It also comes with a choice of engines and six-speed transmissions that are renown for their power, reliability and fuel efficiency. And when it comes to the all-important issues of safety, Accent is equipped with a wide range of advanced features that deliver comprehensive protection. Inside and out, Accent is a reflection of Hyundai's passion for engineering excellence.



Design.

The ordinary transformed into the extraordinary: That's the beauty of Accent as it takes the family car to an entirely new level. It employs the very latest LED and projection technologies on the front lighting package to maximize visibility and make a hightech statement. Chrome detailing on the front grille and around the fog lamps add a noble touch.









Projection headlamps & projection fog lamps Outside mirrors with repeaters



LED Rear combination lamps 16″ alloy wheels









Interior.

On the road, Accent serves as your office, your home away from home, your business lounge and entertainment centre. Wellinsulated from outside noise, the interior is a well-appointed, multi-functional space where you can feel comfortable, secure and perfectly relaxed. All touch points and visual cues look and feel familiar for intuitive operations. Materials have been carefully selected for their aesthetic qualities but at the same time meet the highest durability standards.







Supervision cluster 5.0" Multimedia display




Audio remote control Automatic climate control

Performance and Safety.

Accent gives you a choice of powertrains to suit personal requirements. Whichever you specify, Accent delivers impressive and reliable performance using tried and true technologies like variable intake systems that let the engines adjust their breathing to power demand, six-speed transmissions and multi-point injection for maximum fuel economy. And inside, Accent protects you with some of the most advanced safety technologies available in the automotive industry today.





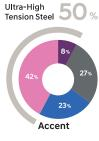
Reinforced body structure.


Accent benefits from the very latest advances in manufacturing technology. A robotic army joins steel panels to substructures with untold precision and speed first laying down industrial-strength adhesives which are then reinforced with several thousand spot welds. The result is an incredibly rigid structure.



Ultra-high tensile strength steel is one of the most important keys to safety. It's incredibly strong for its weight and outperforms any other variety of steel when it comes to rigidity. It's used in safety critical substructures to more effectively absorb the tremendously high impact forces that are unleashed by a collision. And the new Accent uses more UHTSS than its predecessor.







Features



Push-button start / Smart key



One-touch triple turn signal



Child seat anchor system



Window defogger

Glove box with cooling



Rain sensor



Seat folding system (60:40 type)



Halogen headlamps

Solar glass



Bulb-type daytime running lights





Large Cargo Space



Bulb-type rear combination lamps



Safety windows





15" wheel covers

15″ alloy wheels



16" alloy wheels

Exterior colors & Interior trims







Sleek silver RHM



Star dust V3G



Siena brown S4N



Flame orange X4A

GLS option

Woven black

GL

Leather black





Marina blue N4U



Phantom black MZH



Woven+Leather lime

Woven+Leather red

Specifications

Туре	Kappa 1.4 MPi Gasoline	
Engine type	4-Cylinder DOHC	
Displacement (cc)	1,368	
Max. power (ps/rpm)	100 / 6,000	
Max. torque (kg·m/rpm)	13.5 / 4,000	
Brakes		
Front	Ventilated disc	
Rear	Drum / Disc	
Suspension		
Front	McPherson strut type	
Rear	СТВА	
Tire		
	185/65R15, 195/55R16	
Transmission		
	6 Speed Automatic Tiptronic	

Dimensions		
Head room (mm)	Front / Rear	993 (1,033) / 948
Leg room (mm)	Front / Rear	1,070 (1,120) / 890
Shoulder room (mm)	Front / Rear	1,375 / 1,365
		() : Maximum seat position

• The above values are results from internal testing and are subject to change after validation.

• Some of the equipment illustrated or described in this catalog may not be supplied as standard equipment and may be available at extra cost. • Hyundai Motor Company reserves the right to change specifications and equipment without prior notice.

• The color plates shown may vary slightly from the actual colors due to the limitations of the printing process.

• Please consult your dealer for full information and availability on colors and trims.



Wheel tread* 1,512 Overall width 2,009 (including door mirrors)









Unit : mm

1,517 Wheel tread* Overall width 1,729 (excluding door mirrors)

*Wheel tread : 15 $^{\prime\prime}$ (front / rear) - 1,524 / 1,529





LEBANON'S BEST 6-YEAR WARRANTY 120,000km

Aley 05-558 034/5 | Bakaata 05-502 888 | Ballouneh 09-237 294/5 | Chiyah 01-546 354 Halba 06-694 111 | Hasbaya 07-845 170 | Jbeil 09-796 954 | Jounieh 09-639 669 Kalamoun 06-400 114 | Kfarsaroun 06-955 551 | Khaldeh 05-813 149 Saida 07-727 510 | Tabarja 09-850 800 | Tripoli 06-411 171 Tyre 07-351 313 | Verdun 01-808 500 | Zahle 08-815 500 CENTURY MOTOR CO. S.A.L. 01886222

hyundai.com