

# 6-YEAR WARRANTY 120,000km

Aley 05-558 034/5 | Bakaata 05-502 888 | Ballouneh 09-237 294/5 | Chiyah 05-456 202 Elissar 04-925 591 | Halba 06-694 111 | Hasbaya 07-845 170 | Jbeil 09-796 954 Kalamoun 06-400 114 | Kfarsaroun 06-955 551 | Khaldeh 05-813 149 | Saida 07-727 510 Jounieh 09-639 669 | Tabarja 09-850 800 | Tripoli 06-411 171 | Tyre 07-351 313 Verdun 01-808 500 | Zahle 08-815 500 | Zalka 01-886 222 |

hyundai.com

O1 886 222









# You drive it. You define it.

Real style is a matter of being yourself on purpose. Like the all-new KONA. Distinctive and individual, its uniquely confident look sets it apart from every SUV in the class. Because we don't really see the fun in more of the same.

Go on, live a little. You are the driver of your life.

## Design

Confident and unique, the all-new KONA has been designed to turn heads-and to raise pulses. The bold exterior design catches the eye with muscular sculpted shapes, sleek LED lighting and one-of-a-kind details that highlight the strong Hyundai SUV DNA at its core.





Cascading grille and twin headlight design


LED headlamps and daytime running lights











LED rear lamps Two-tone exterior mirrors with LED indicator

Sporty silver side sill Two-tone roof and rear spoiler

18" alloy wheels

## You boost it.

As you like it. Power, fun and efficiency.

KONA offers the choice between 3 highly efficient engines:

- -1.6 turbocharged GDI that delivers 177 HP with a 7-speed dual-clutch transmission (DCT). The DCT combines the fuel efficiency and driving fun of a manual transmission with the convenience of an automatic transmission.
- -There is also a powerful 2.0L MPI engine delivering 149 HP that comes with a 6-speed tiptronic transmission also optimized for a great fuel-efficiency.
- -And finally and downsized 1.0 T-GDI engine with 120 HP that comes with a 6-speed manual transmission optimized for a greater fuel-efficiency.



7-Speed Dual Clutch Transmission (DCT)



6-Speed Tiptronic Transmission

#### Kappa 1.0 T-GDI Gasoline

120

Maximum power ps/6,000rpm

17.5

Maximum torque kg·m/1,500~4,000rpm



#### Gamma 1.6 T-GDI Gasoline

177

Maximum power ps/5,500rpm

27.0

Maximum torque kg·m/1,500~4,500rpm



#### 2.0L MPI Nu Gasoline

149

Maximum power ps/6,200 rpm

18.3

Maximum torque kg-m/4,500 rpm









## You match it.

It's also the attention to detail that makes the all-new KONA so special. Discover an exceptional level of comfort with high quality materials throughout, for a sensuous and refined feel. And for a personal touch, you can choose from four colour combinations to customise your interior. No more boring dashboards! The colour options feature accents throughout the cockpit including finely tailored contrast stitching on the steering wheel and seats-and if you like, you can even choose colourful seat belts\*.

\* Available only in combination with red and lime interior accent options.



Gray



Red



Orange



Lime

## You rock it.

Stay online in the city or get offline, go off-road and crank the music all the way up. The premium sound system from KRELL delivers stellar sound performance so you can rock it in style. And no matter how you choose to explore what drives you, the all-new KONA provides you with the seamless connectivity you expect and innovative tech that makes life easier. Like an 8″ touch screen display that makes everything easily accessible with Apple CarPlay™ and Android Auto™. Express yourself.


Apple CarPlay™ is a registered trademark of Apple Inc. Android Auto™ is a registered trademark of Google Inc.



Premium sound system from KRELL (Available 8" Touch Screen Option)



Touch Screen + Apple Car Play & Android Auto Full Connectivity





# You fit it.

Designed to fit everything you and your busy life can throw at it. The versatile KONA offers plenty of room for both passengers and cargo-it is amongst the best in class for leg, shoulder and headroom. And the wide-opening rear hatch and low load height makes loading quick and hassle-free. A compact SUV that doesn't compromise on space, KONA also delivers an outstanding trunk capacity of 361 litres. It's also simple to adjust: you can fold down the rear seats in seconds with a single touch. And with the seats folded flat, you have a roomy 1,143 litres of space-perfect for weekend escapes.







## Safety

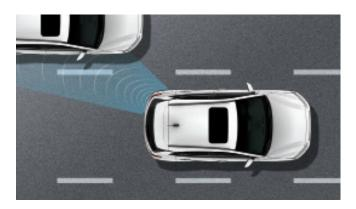
The all-new KONA benefits from superior rigidity through the use of advanced high strength steel and high impact energy absorption that protects passengers in the event of a collision. The structure of the cabin is designed to disperse energy in the event of a collision, therefore reducing impact to occupants.





#### Parking Distance Warning - Forward

Parking can trigger anxiety in some drivers but this handy system will have you parking like a pro. Sensors gauge the remaining distance and issue a series of audible alerts as the car gets closer.



#### Blind-Spot Collision Warning

Using 2 radar sensors in the lower rear bumper, the system visually warns you of traffic in the blind spot area. Should you set the turn indicator in such a situation, the Lane Change Assist will sound an acoustic alert.



#### Rear-view camera

The rear-view camera ends all worries about what could be hidden behind you like a parking bollard or a playing child. Shifting into reverse gear activates the rear-view camera allowing you to back-up with total confidence.



#### Rear Cross-Traffic Collision Warning

When reversing out of a narrow parking space, the Rear-Cross Traffic Collision Warning reduces the risk of a collision.
Using 2 radar sensors at the rear, it warns you in case of any approaching cross traffic.



#### **Tire Pressure Monitoring System**

TPMS is constantly checking the pressure of your tires. If the pressure drops below the safety threshhold, TPMS will trigger a warning light on the central gauge cluster to let you know which particular tire requires your attention.

## **Features**



LED daytime running lights Roof rails

Projection headlamps Electric adjustable and heated exterior mirrors with LED indicator

LED headlamps Privacy and solar glass

Rear combination lamps (bulb type) Power sunroof (optional)







16" alloy wheel



17" alloy wheel

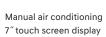


18" alloy wheel











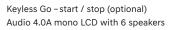









Full power seats with lumbar support (optional) Heated seats



### **Exterior colors**




### **Roof colors**



Dark knight Phantom black

### **Interior colors & Seat Trims**



### **Specifications**

Туре	Kappa 1.0 T-GDI Gasoline	Gamma 1.6 T-GDI Gasoline	2.0L MPI Nu Gasoline
Engine type	3-Cylinder DOHC	4-Cylinder DOHC	4-Cylinder DOHC
Displacement (cc)	998	1,591	1,999
Max. Power (ps / rpm)	120 / 6,000	177 / 5,500	149 / 6,200
Max. Torque (kg·m / rpm)	17.5 / 1,500~4,000	27.0 / 1,500~4,500	18.3 / 4,500 rpm
Brakes			
Front	Ventilated disc		
Rear	Disc		
Suspension			
Front	McPherson strut type		
Rear	Torsion Beam Type (CTBA)	Mult-Link Type (4WD)	Torsion Beam Type (CTBA)
Tire			

205/60R16,	215/55R17,	235/45R18
------------	------------	-----------

Dimensions		
Head room (mm)	Front ( w / Sunroof ) / Rear	1,005 (965) / 961
Leg room (mm)	Front / Rear	1,054 / 880
Shoulder room (mm)	Front / Rear	1,410 / 1,385

- The above values are results from internal testing and are subject to change after validation.
- Some of the equipment illustrated or described in this catalog may not be supplied as standard equipment and may be available at extra cost.
- Hyundai Motor Company reserves the right to change specifications and equipment without prior notice.
- The color plates shown may vary slightly from the actual colors due to the limitations of the printing process.
- Please consult your dealer for full information and availability on colors and trims.

### **Dimensions**



Wheel tread\* 1,559

Overall width 2,052

(including door mirrors)



Wheel base 2,600 Overall length 4,165 Overall height 1,550



Wheel tread\* 1,568

Overall width 1,800

(excluding door mirrors)

\*Wheel tread: 16" (front / rear) - 1,575/1,584 \*Wheel tread: 17" (front / rear) - 1,563/1,572